
WOD30100SS

30" Built-In Double Wall Oven





GENERAL PROPERTIES		
Туре	Built-in Oven	
Size	30"	
Color	Stainless Steel	
Cavity Enamel Color	Black	
Cooking Functions	12 Functions	
Control Type	LED Multicolor Display	
Handle Design	Stainless Steel	

FEATURES & FUNCTIONS	
Convection Type	Dual Fan (Upper & Lower)
Fast Preheat	Yes
Booster	Yes
Self Clean	Yes
Cooking Functions - Upper Oven	Bake, Convection Bake, Broil, Convection Broil, Roast, Convection Roast, Pizza Cooking, Sabbath Mode, Warm Keep, Prime Turkey, Boost, Air Fry Mode
Cooking Functions - - Lower Oven	Bake, Convection Bake, Broil, Convection Broil, Roast, Convection Roast, Pizza Cooking, Sabbath Mode, Warm Keep, Prime Turkey, Boost, Air Fry Mode

PREMIUM TECHNOLOGY



LARGE OVEN CAPACITY

No meal is too big to cook when you have the largest interior capacity in the United States.* Bon appetite! *As of February 1, 2022



TWIN TURBO CONVECTION

Twin Turbo Convection technology uses two convection fans that each blow in a different direction within the oven. The increased airflow results in faster pre-heat time and up to 25% faster cooking time.



AIRFRY

AirFry delivers crispy food without the use of cooking oil, resulting in a healthy way to enjoy the taste of fried foods without the frying. AirFry also requires no pre-heat time. Faster and healthier cooking made easy!

Learn More

WOD30100SS



30" Built-In Double Wall Oven

UPPER OVEN - FEATURES & PERFORMANCE	
Capacity (Cu. Ft.)	5.7
Self-clean (Programmable)	Yes
Cool-touch Door	Yes, 4 Panel Glass
Convection Type	Dual Fan
Interior Illumination	2x Square Halogen Lights
Meat Probe	Yes
Heavy Duty Chromed Wire Oven Racks	2
Full Extension Pull-Out Telescopic Rail	1
Easy-to-clean Enamel	Yes
Broiler Pan Included	Yes

LOWER OVEN - FEATURES & PERFORMANCE		
Capacity (Cu. Ft.)	5.7	
Self-clean (Programmable)	Yes	
Cool-touch Door	Yes, 4 Panel Glass	
Interior Illumination	2 x Square Halogen Lights	
Convection Type	Dual Fan	
Heavy Duty Chromed Wire Oven Rack	2	
Full Extension Pull-Out Telescopic Rail	1	
Easy-to-clean Enamel	Yes	
Broiler Pan Included	Yes	

TECHNICAL INFORMATION		
Total Power (kW)	8.8 kW (240V) 6.7 kW (208V)	
Min. Amps (A)	40 A	
Volts	120 - 240 V	
Frequency	60 Hz	
Power Cord	Direct Wire into "J" Box	
Power Cord Install Length from Edge of Unit	4 ft.	

DIMENSIONS & WEIGHT		
Product (H x W x D) (in)	51 ⁷ /8 x 29 ³ /4 x 24 ⁷ / ₁₆	
Depth (Incl. Handle) (in)	27	
Depth (w/o Handle) (in)	24 7/16	
Required Cutout Size - Standard (H x W x D) (in)	49 ³ /4 min 51 ¹ /2 max. x 28 ¹ /2 x 23 ⁵ /8	
Required Cutout Size - Flush (H x W x D) (in)	52 ³ /16 x 30 x 24 ⁵ /8	
Net Weight (lbs)	321.87	
Shipping Weight (lbs)	399.03	

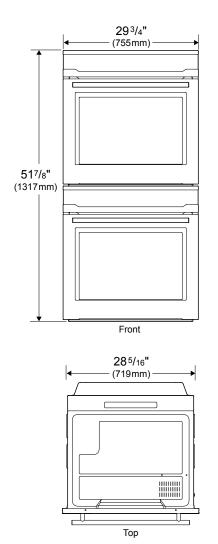
ACCESSORIES (INCLUDED)	
Meat Probe	Yes
Broiler Pan	Yes
Removable Full Extension Telescopic Rail	Yes

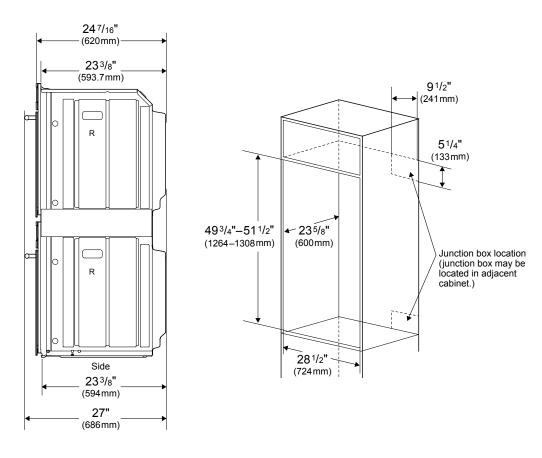
WARRANTY	
Entire Appliance	2 -year Full Warranty

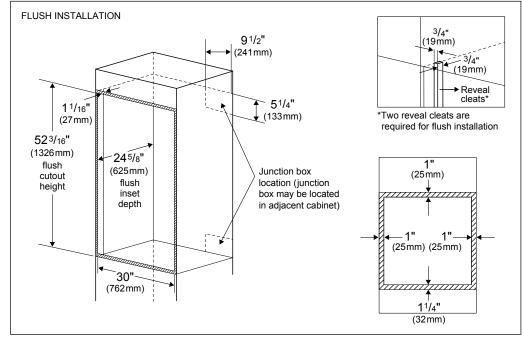
WOD30100SS

beko

30" Built-In Double Wall Oven







NOTE TO THE INSTALLER: All height, width, and depth dimensions are shown in inches (as well as metric). Beko U.S., Inc. reserves the absolute and unrestricted right to change product materials and specifications, at any time, without notice. Please visit our website, www.BekoAppliances.com, or call 888.352.2356 to verify the latest specifications with final dimensional data and other details prior to installation and making a cutout. Applicable product limited warranty information may be found in accompanying product materials, or you may contact your account manager for further details. Proper installation is the responsibility of the installer. Product failure due to improper installation is not covered under the Limited Warranty.