# JGSS66EEL/SEL/FEL

### GE® 30" Slide-In Front Control Gas Range

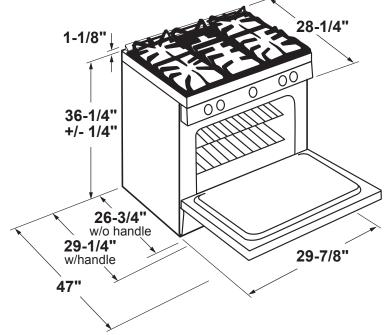
#### **DIMENSIONS AND INSTALLATION INFORMATION (IN INCHES)**

**NOTE:** Door handle protrudes 3" from door face. Cabinets and drawers on adjacent  $45^{\circ}$  and  $90^{\circ}$  walls should be placed to avoid interference with the handle.

**NOTE:** Cabinets installed adjacent to slide-in ranges must have an adhesion spec of at least  $194^{\circ}$  temperature rating.

**INSTALLATION INFORMATION:** Before installing, consult installation instructions packed with product for current dimensional data.

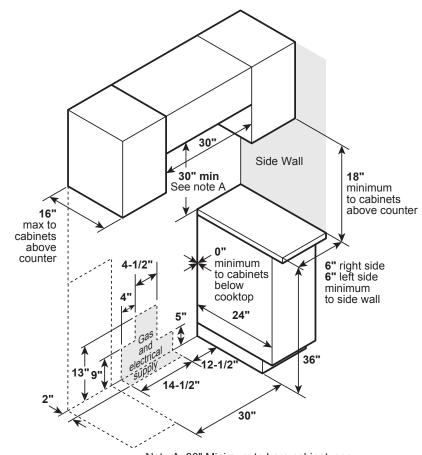
For all installations, install the required rear trim to back of range with 4 screws provided.

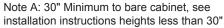




For answers to your Monogram, GE Café<sup>™</sup> Series, GE Profile<sup>™</sup> Series or GE Appliances product questions, visit our website at geappliances.com or call GE Answer Center<sup>®</sup> Service, 800.626,2000.

### GAS PIPE AND ELECTRICAL OUTLET LOCATIONS















All GE ranges are equipped with an Anti-Tip device. The installation of this device is an important, required step in the installation of the range.

# JGSS66EEL/SEL/FEL

# GE® 30" Slide-In Front Control Gas Range

#### **FEATURES AND BENEFITS**

Edge-to-edge cooktop – A large, continuous cooking surface gives you extra room for pots and pans of all sizes and lets cookware move easily from burner to burner

Two 15,000 BTU Power Boil burners – Steam your favorite veggies on one burner while searing a steak on the other

Extra-large, integrated, non-stick griddle – Cook up to six grilled cheeses at once on the industry's largest integrated griddle

 $10,\!000$  BTU oval burner – Large oval fifth burner is ideal for griddle or odd-size cookware

Steam clean – Save time and effort by steam-cleaning the oven after cooking. No special water, kits or extra steps required

In-oven broil - Healthy meals are hassle-free with in-oven broiling

Smooth-glide storage drawer – Drawer opens and closes easily for instant access and extra storage

5.3 cu. ft. oven capacity – From roasting pans to Dutch ovens, large cookware is no problem for this range

 $Finished \ sides - Attractive \ look \ allows \ for \ installation \ flexibility \ in \ any \ kitchen$ 

Model JGSS66EELES - Slate

Model JGSS66SELSS - Stainless steel

Model JGSS66FELDS - Black slate

#### **GUARANTEED FIT**

Replace your old 30" free-standing range with a new 30" slide-in model. GE slide-in ranges are guaranteed for an exact fit or GE Appliances will pay up to \$300 toward modifications.

Visit geappliances.com for more info



