# SAMSUNG

# 5.0 cu. ft. Extra Large Capacity Smart Front Load Washer with Super Speed Wash and Steam



#### **Features**

- Extra-Large 5.0 cu. ft. Capacity
- Super Speed Wash
- ENERGY STAR® Most Efficient
- Flexible Installation
- Wi-Fi Connectivity<sup>1</sup>
- Steam
- Antimicrobial Technology
- Self Clean+
- Closet Depth Fit<sup>2</sup>
- Premium Tempered Glass Door
- Vibration Reduction Technology+
- Swirl+ Drum Interior
- Smart Care
- ADA Compliant<sup>3</sup>
- 1200 RPM Maximum Spin Speed
- Direct Drive Motor
- 23 Total Washing Cycles
- 9 Additional Options

#### Convenience

- Child Lock
- Dispenser Trays: Main Wash, Softener, Bleach

# Ratings



ENERGY STAR® Most Efficient CEE Tier 3 IMEF = 3.10 IWF = 2.9 99 kWh/yr

## **Electrical Requirements**

120 V / 60 Hz 15 Amps



### **Specifications**

#### 12 Preset Washing Cycles:

Normal, Heavy Duty, Bedding, Quick Wash, Delicates, Towels, Rinse + Spin, Self Clean+, Steam Sanitize, Steam Normal, Steam Whites, Downloads

#### 11 Downloadable Washing Cycles:

Permanent Press, ActiveWear, Wool, Eco Cold, Colors, Outdoor, Denim, Steam Allergen, Power Steam, Steam Bulky, Power Rinse

#### 9 Additional Washing Options:

Pre Soak, Steam, Delay End, Smart Control, Super Speed, Smart Care, Alarm Off, Child Lock, Spin Only

#### **5 Temperature Settings:**

Hot, Warmer, Warm, Cold, Tap Cold

### **Available Colors**



Brushed Black WF50BG8300AV



Ivory WF50BG8300AE

#### 5 Spin Settings:

High, Medium High, Medium, Low, No Spin

#### 5 Soil Settings:

Heavy, Heavy Medium, Normal, Low Medium, Light

#### Warranty

One (1) Year Parts and Labor Three (3) Years Stainless Steel Drum (Part Only) Ten (10) Years DD Motor (Part Only)

#### Product Dimensions & Weight (WxHxD)

Dimensions: 27" x 38<sup>3</sup>/<sub>4</sub>" x 33<sup>1</sup>/<sub>2</sub>"

Weight: 216.1 lbs

#### Shipping Dimensions & Weight (WxHxD)

Dimensions: 29<sup>3</sup>/<sub>8</sub>" x 42<sup>3</sup>/<sub>8</sub>" x 35<sup>3</sup>/<sub>8</sub>"

Weight: 220.5 lbs

Washer	Model #	UPC Code
Brushed Black	WF50BG8300AV	887276660912
lvory	WF50BG8300AE	887276660905
Matching Electric Dr	yer	
Brushed Black	DVE50BG8300V	887276660875
lvory	DVE50BG8300E	887276660868
Matching Gas Dryer		
Brushed Black	DVG50BG8300V	887276660899
lvory	DVG50BG8300E	887276660882

Optional Accessories	Model #	UPC Code
Brushed Black Pedestal	WE402NV	887276310145
Ivory Pedestal	WE402NE	887276529073
Brushed Black Riser	WE272NV	887276197630
Stacking Kit	SKK-8K	887276344034

<sup>1</sup>Requires wireless network, Samsung account and Samsung SmartThings App. The Samsung SmartThings App supports Android OS 4.0 (ICS) or later which is optimized for Samsung smartphones (Galaxy S and Galaxy Note series). This app also supports iOS 7 or later for iPhone models. Samsung SmartThings App available in App Store and Play Store.

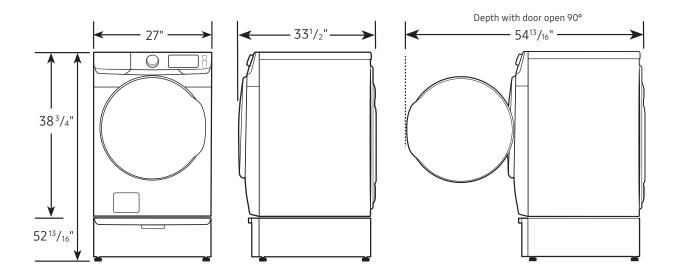
<sup>2</sup> Designed to fit a 40" installation depth.

# SAMSUNG

# 5.0 cu. ft. Extra Large Capacity Smart Front Load Washer with Super Speed Wash and Steam

#### **Dimensions**

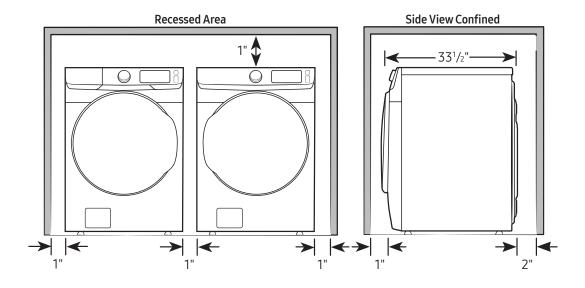
Required dimensions for installation with pedestal:



# Installation Specifications - Side-by-Side

If the washer and dryer are installed together or the dryer alone, the closet front must have two unobstructed air openings for a combined minimum total area of 72-inch<sup>2</sup>. Your washer alone does not require a specific air opening.

Alcove or closet installation Minimum clearance for closet and alcove installations:



## **Connection Dimensions**

Back view of washer

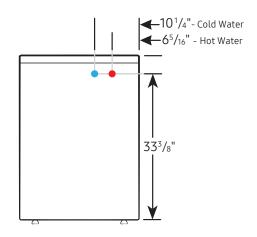
#### LEGEND:

Ocld Water Connection

Hot Water Connection

Actual color may vary. Design, specifications, and color availability are subject to change without notice. Non-metric weights and measurements are approximate.

©2022 Samsung Electronics America, Inc., 85 Challenger Road, Ridgefield Park, NJ 07660. Tel: 800-SAMSUNG, samsung, com. Samsung is a registered trademark of Samsung Electronics Co., Ltd.

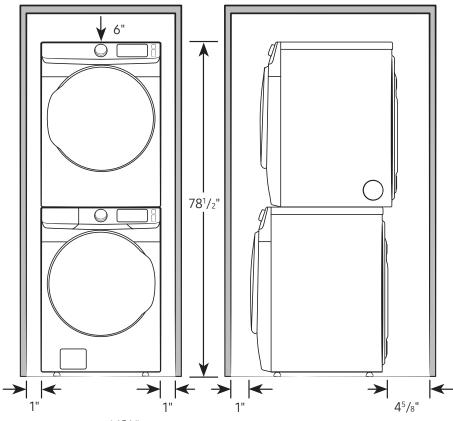


# SAMSUNG

5.0 cu. ft. Extra Large Capacity Smart Front Load Washer with Super Speed Wash and Steam

## Installation Specifications - Stacked Pair

Clearances indicated are for stacked pairs. The closet front must have two unobstructed air openings for a combined minimum total area of 72-inch<sup>2</sup>.



# **Connection Dimensions**

Back and side views of stacked pair

#### LEGEND:

- Ocld Water Connection
- Hot Water Connection
- Gas Connection

Actual color may vary. Design, specifications, and color availability are subject to change without notice. Non-metric weights and measurements are approximate.

©2022 Samsung Electronics America, Inc., 85 Challenger Road, Ridgefield Park, NJ 07660. Tel: 800-SAMSUNG, samsung, com. Samsung is a registered trademark of Samsung Electronics Co., Ltd.

