

### **GENERAL**

Sink is formed of #22 (.8mm) gauge, 300 series, nickel-bearing stainless steel. Top mount.

## **DESIGN FEATURES**

Bowl Depth: 5-3/8" (137mm).

Coved Corners: 3" (76mm) vertical and 2-1/4" (57mm) hori-

zontal radius.

Finish: Exposed surfaces are polished to a satin finish.

Underside: Undercoated on bottom of bowls.

#### **OTHER**

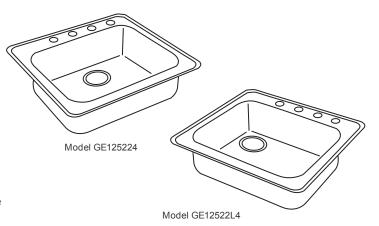
Drain Opening: 3-1/2" (89mm).

Suffix L (left) or R (right) denotes location of the drain.

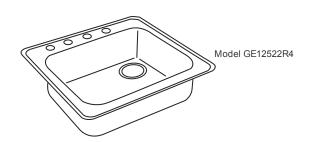
Sink complies with ASME A112.19.3-2008 / CSA B45.4-08.



These sinks are compliant to ADA and ANSI/ICC A117.1 accessibility requirements when installed according to the requirements outlined in these standards.

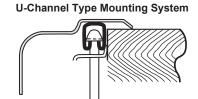


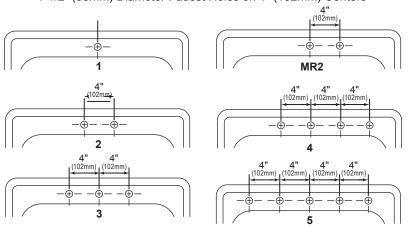




## HOLE DRILLING CONFIGURATION

1-1/2" (38mm) Diameter Faucet Holes on 4" (102mm) Centers





SEE OTHER SIDE FOR PRODUCT DIMENSIONS.

In keeping with our policy of continuing product improvement, Elkay reserves the right to change product specifications without notice. Please visti elkayusa.com for most current version of Elkay product specification sheets.

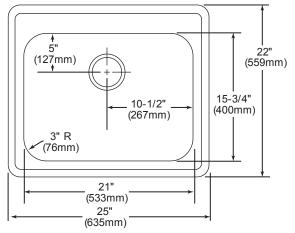
This specification describes an Elkay product with design, quality, and functional benefits to the user. When making a comparison of others producers offerings, be certain these featrues are not overlooked.



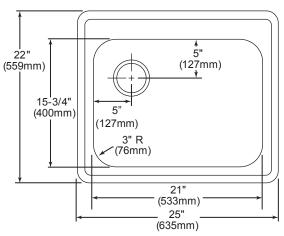
# **SINK DIMENSIONS\***

Model	Overall		Inside Each Bowl			Cutout in Countertop (11/2" [38mm] Radius Corners)		No. of 11/2" (38mm) Dia. Faucet	Minimum Cabinet
Number	L	W	L	W	D	L	W	Holes	Size
GE12522	25	22	21	15 <sup>3</sup> / <sub>4</sub>	5 <sup>3</sup> / <sub>8</sub>	24 <sup>3</sup> / <sub>8</sub>	21 <sup>3</sup> / <sub>8</sub>	1,2,3,4	30
	(635mm)	(559mm)	(533mm)	(400mm)	(137mm)	(619mm)	(543mm)	5,MR2	(762mm)
GE12522L	25	22	21	15 <sup>3</sup> / <sub>4</sub>	5 <sup>3</sup> / <sub>8</sub>	24 <sup>3</sup> / <sub>8</sub>	21 <sup>3</sup> / <sub>8</sub>	1,2,3,4	30
	(635mm)	(559mm)	(533mm)	(400mm)	(137mm)	(619mm)	(543mm)	5,MR2	(762mm)
GE12522R	25	22	21	15 <sup>3</sup> / <sub>4</sub>	5 <sup>3</sup> / <sub>8</sub>	24 <sup>3</sup> / <sub>8</sub>	21 <sup>3</sup> / <sub>8</sub>	1,2,3,4	30
	(635mm)	(559mm)	(533mm)	(400mm)	(137mm)	(619mm)	(543mm)	5,MR2	(762mm)

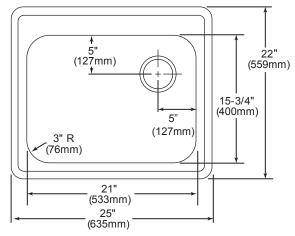
<sup>\*</sup>Length is left to right. Width is front to back.



Model GE12522 Illustrated



Model GE12522L Illustrated



Model GE12522R Illustrated