

# Gourmet Undermount Sink with Perfect Drain™ Model ELU2416(10)PD and ELUH2416(10)PD Series

#### **GENERAL**

Highest quality sink formed of #18 (1.2mm) gauge, type 304 (18-8) nickel bearing stainless steel with **Perfect Drain**. Undermount.

### **DESIGN FEATURES**

Bowl Depth: See chart on next page.

Coved Corners: 1-3/4" (44mm) horizontal and vertical radii. Finish ELU2416(10)PD: Exposed surfaces are hand blended to a

Lustrous Satin finish.

Finish ELUH2416(10)PD: Exposed surfaces are hand blended to

a Lustrous Highlighted Satin finish.

Underside: Fully protected by Sound Guard® undercoating to reduce

condensation and dampen sound.

**Perfect Drain:** Seamlessly welded stainless steel collar eliminates the gap between a traditional drain and the sink for a sanitary and gap free installation. Each sink shipped with one LKPD1 drain kit, or a garbage disposer can be installed on the sink bowl for user convenience.



## **OTHER**

Drain opening: 3-3/8" (86mm)

NOTE: All Elkay undermount sinks are designed to affix to the underside of

any solid surface countertop.

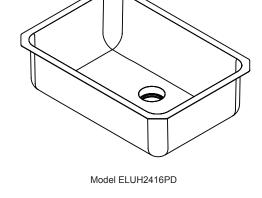
Waste Fitting complies with ASME A112.18.2/CAN/CSA-B125.2 Sink complies with ASME A112.19.3-2008 / CSA B45.4-08.

## OPTIONAL ACCESSORIES

Bottom Grid: LKWOBG2416SS Cutting Boards: CB1713, CBS1316

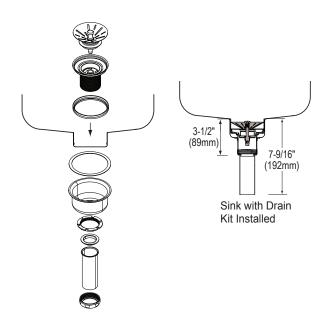
Mounting Clip: LKUCLIP8

Rinsing Basket: LKWRB2416SS, LKWERBSS Utensil Caddy for Rinsing Basket: LKWUCSS









## SEE NEXT PAGE FOR PRODUCT DIMENSIONS.

In keeping with our policy of continuing product improvement, Elkay reserves the right to change product specifications without notice. Please visit elkayusa.com for most current version of Elkay product specification sheets.

This specification describes an Elkay product with design, quality and functional benefits to the user. When making a comparison of other producers' offerings, be certain these features are not overlooked.



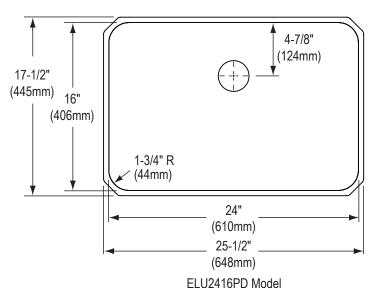
# Gourmet Undermount Sink with Perfect Drain™ Model ELU2416(10)PD and ELUH2416(10)PD Series

### **SINK DIMENSIONS\***

Model	Overall			Inside Each Bowl			Cutout in	Minimum Cabinet
Number	L	W	D	L	W	D	Countertop	Size
ELU2416PD	25-1/2 (648mm)	17-1/2 (445mm)	9-1/2 (241mm)	24 (610mm)	16 (406mm)	8 (203mm)	See Template**	30 (762mm)
ELU241610PD	25-1/2 (648mm)	17-1/2 (445mm)	11-1/2 (292mm)	24 (610mm)	16 (406mm)	10 (254mm)		30 (762mm)
ELUH2416PD	26-1/2 (673mm)	18-1/2 (470mm)	9-1/2 (241mm)	24 (610mm)	16 (406mm)	8 (203mm)		30 (762mm)
ELUH241610PD	26-1/2 (673mm)	18-1/2 (470mm)	11-1/2 (292mm)	24 (610mm)	16 (406mm)	10 (2054mm)		30 (762mm)

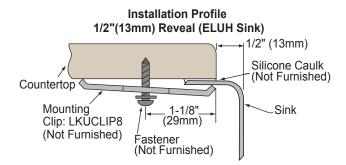
<sup>\*</sup>Length is left to right. Width is front to back.

<sup>\*\*</sup>Template 74180733 (ELU2416(10)PD) or 74180732 (ELUH2416(10)PD) is packed with every sink.



9-1/2" (203mm) (241mm) 1-3/4" R (44mm) 10" 11-1/2" (254mm) (292mm) 1-3/4" R (44mm)

18-1/2" (470mm) 16" (406mm) 1-3/4" R (44mm) 24" (610mm) 26-1/2" (673mm)



Designed to affix to the underside of any solid surface countertop.

In keeping with our policy of continuing product improvement, Elkay reserves the right to change product specifications without notice. Please visit elkayusa.com for most current version of Elkay product specification sheets.

ELUH2416PD Model

This specification describes an Elkay product with design, quality and functional benefits to the user. When making a comparison of other producers' offerings, be certain these features are not overlooked