

GENERAL

Highest quality sink formed of #18 (1.2mm) gauge, type 304 (18-8) nickel bearing stainless steel. Undermount.

DESIGN FEATURES

Bowl Depth: 7-7/8" (200mm).

Coved Corners: 1-3/4" (44mm) vertical and horizontal radius. Finish: Exposed surfaces are hand polished to a Lustrous Satin finish.

Underside: Underside of sink is fully protected by heavy duty Sound $\rm Guard^{\oplus}$ undercoating to reduce condensation and dampen sound.

OTHER

Drain Opening: 3-1/2" (89mm).

Note: All Elkay undermount sinks are designed to affix to the underside of any solid surface countertop.

Installation: See illustrated profile below.

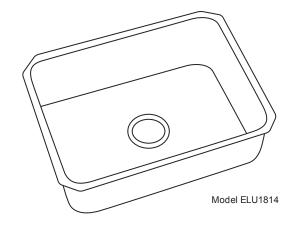
Sink complies with ASME A112.19.3-2008 / CSA B45.4-08



These sinks are listed by the International Association of Plumbing and Mechanical Officials as meeting the requirements of the Uniform Plumbing Code.

OPTIONAL ACCESSORIES

Cutting Boards (for ELUH model only): CBR1418, CBS1418 Drain: LK99 Mounting Clip: LKUCLIP8 Rinsing Basket: LKWRB1418SS, LKWERBSS Utensil Caddy for Rinsing Basket: LKWUCSS



Installation Profile of ELU and ELUH Models

The template provided with each ELU/ELUH sink provides the only type of installation recommended by Elkay.





SEE NEXT PAGE FOR PRODUCT DIMENSIONS.

In keeping with our policy of continuing product improvement, Elkay reserves the right to change product specifications without notice. Please visit elkayusa.com for most current version of Elkay product specification sheets. This specification describes an Elkay product with design, quality and functional benefits to the user. When making a comparison of other producers' offerings, be certain these features are not overlooked

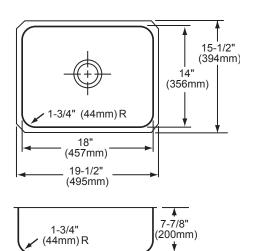
2222 Camden Court Oak Brook, IL 60523



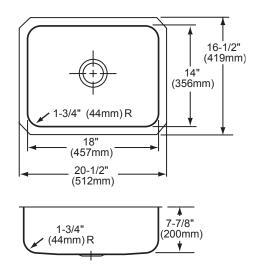
SINK DIMENSIONS*

Model	Overall		Inside Bowl			Cutout in	Minimum Cabinet
Number	L	W	L	W	D	Countertop	Size
ELU1814	19 ^{1/2} (495mm)	15 ^{1/2} (394mm)	18 (457mm)	14 (356mm)	7 ^{7/8} (200mm)	Template**	24 (610mm)
ELUH1814	20 ^{1/2} (521mm)	16 ^{1/2} (419mm)	18 (457mm)	14 (356mm)	7 ^{7/8} (200mm)		24 (610mm)

*Length is left to right. Width is front to back. **Template is packed with every sink.



ELU1814 Illustrated



ELUH1814 Illustrated