

# Gourmet® Undermount Single Bowl Sink Model ELU2115 and ELUH2115 Series

#### **GENERAL**

Highest quality sink formed of #18 (1.2mm) gauge, type 304 (18-8) nickel bearing stainless steel. Select models available with Statement feature. Undermount.

#### **DESIGN FEATURES**

Bowl Depth: 7-1/2" (191mm) (ELU[H]2115), 10" (254mm) (ELU[H]211510).

Coved Corners: 1-3/4" (44mm) vertical and horizontal radius. Finish ELU2115: Exposed surfaces are hand blended to a Lustrous Satin finish.

Finish ELUH2115: Exposed surfaces are hand blended to a Lustrous Highlighted Satin finish.

Underside: Underside of sink is fully protected by heavy duty Sound Guard® undercoating to reduce condensation and dampen sound.

#### **OTHER**

Drain Opening: 3-1/2" (89mm).

Note: All Elkay undermount sinks are designed to affix to the underside of any solid surface countertop.

Sink complies with ASME A112.19.3-2008 / CSA B45.4-08.



These sinks are listed by the International Association of Plumbing and Mechanical Officials as meeting the requirements of the Uniform Plumbing Code.

## **OPTIONAL ACCESSORIES**

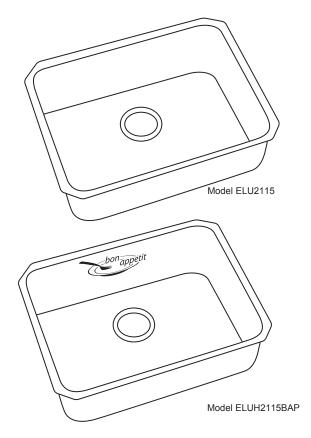
Bottom Grid: LKWOBG2115SS

Cutting Board (ELUH model only): CB1516

Drain: LK99

Rinsing Baskets: LKWRB2115SS, LKWERBSS Utensil Caddy for Rinsing Basket: LKWUCSS

Mounting Clip: LKUCLIP8



## SINK PACKAGE(S)

MODEL	SINK	<b>BOTTOM GRID</b>	QTY	DRAIN	QTY
ELU2115DBG	ELU2115	LKWOBG2115SS	1	LK99	1
ELU211510DBG	ELU211510	LKWOBG2115SS	1	LK99	1
ELUH2115DBG	ELUH2115	LKWOBG2115SS	1	LK99	1
ELUH211510DBG	ELUH211510	LKWOBG2115SS	1	LK99	1

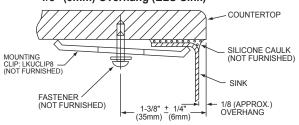
MODEL	SINK	FAUCET	QTY	
LKGTPKG1CR	ELU2115	LKGT1041CR	1	
LKGTPKG1NK	ELU2115	LKGT1041NK	1	



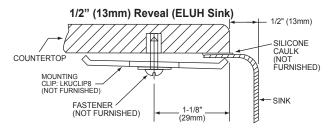
## Installation Profile of ELU and ELUH Single Bowl Models

The template provided with each ELU/ELUH sink provides the only type of installation recommended by Elkay.

### 1/8" (3mm) Overhang (ELU Sink)



In keeping with our policy of continuing product improvement, Elkay reserves the right to change product specifications without notice. Please visit elkayusa.com for most current version of Elkay product specification sheets.



#### SEE OTHER SIDE FOR PRODUCT DIMENSIONS.

This specification describes an Elkay product with design, quality and functional benefits to the user. When making a comparison of other producers' offerings, be certain these features are not overlooked.



## **OPTIONAL STATEMENT FEATURE**

Part No. Suffix for Statement Option	Pattern Name	Pattern Graphic	Pattern Style & Location
BAP	Bon Appetit	bon appétit	Patch – rear wall only, in the left bowl.
BLS	Blossom	THE WITH MAS	Border – all around the sink bowls
GFT	Greek Fret		Border – all around the sink bowls
GRK	Garland Kitchen	KANKA AKPAK	Border – all around the sink bowls
CST	Cornerstone	2009 **CAME HOWE	
CST2010	Cornerstone	THIS HOUSE 2010 SECAME HOW	Patch – rear wall only.
CST2011	Cornerstone	2011 **CAME HOME	
CST2012	Cornerstone	2012 **CAME HOWE	
VIN	Vino	RARARAR	Border – all around the sink bowls

## **SINK DIMENSIONS\***

Model	Overall		Inside Bowl			Cutout in	Minimum Cabinet
Number	L	W	L	W	D	Countertop	Size
ELU2115	22 <sup>1</sup> / <sub>2</sub> (572mm)	17 <sup>1</sup> / <sub>4</sub> (438mm)	21 (533mm)	15 <sup>3</sup> / <sub>4</sub> (400mm)	7 <sup>1</sup> / <sub>2</sub> (191mm)	1	27 (686mm)
ELU211510	22 <sup>1</sup> / <sub>2</sub> (572mm)	17 <sup>1</sup> / <sub>4</sub> (438mm)	21 (533mm)	15 <sup>3</sup> / <sub>4</sub> (400mm)	10 (254mm)		27 (686mm)
ELUH2115	23 <sup>1</sup> / <sub>2</sub> (597mm)	18 <sup>1</sup> / <sub>4</sub> (464mm)	21 (533mm)	15 <sup>3</sup> / <sub>4</sub> (400mm)	7 <sup>1</sup> / <sub>2</sub> (191mm)		27 (686mm)
ELUH211510	23 <sup>1</sup> / <sub>2</sub> (597mm)	18 <sup>1</sup> / <sub>4</sub> (464mm)	21 (533mm)	15 <sup>3</sup> / <sub>4</sub> (400mm)	10 (254mm)		27 (686mm)
ELUH2115 (Statement Option)	23 <sup>1</sup> / <sub>2</sub> (597mm)	18 <sup>1</sup> / <sub>4</sub> (464mm)	21 (533mm)	15 <sup>3</sup> / <sub>4</sub> (400mm)	7 <sup>1</sup> / <sub>2</sub> (191mm)		27 (686mm)
ELUH211510 (Statement Option)	23 <sup>1</sup> / <sub>2</sub> (597mm)	18 <sup>1</sup> / <sub>4</sub> (464mm)	21 (533mm)	15 <sup>3</sup> / <sub>4</sub> (400mm)	10 (254mm)		27 (686mm)

<sup>\*</sup>Length is left to right. Width is front to back.

\*\*Template #74180162 (ELU2115(10)) or #74180250 (ELUH2115(10)) is packed with every sink.

